

CEA National Panel

N = 1,043 Likely National Voters (MOE +/-3.09% at 95% Confidence Interval)

Internet Panel Conducted: 3/19/22-3/21/22

Sample Details —

76% smartphone/tablet completes

Demographic	Sample
Party	
Democrat	36%
Republican	36%
Unaffiliated	28%
Race	
White	61%
Hispanic	19%
African American	13%
Asian	5%
Other	2%

Demographic	Sample	
Ideology		
Very Conservative	17%	
Somewhat Conservative	22%	
Moderate	26%	
Somewhat Liberal	17%	
Very Liberal	13%	
Region		
Pacific	13%	
Mountain	9%	
Midwest	20%	
Northeast	23%	
South	35%	

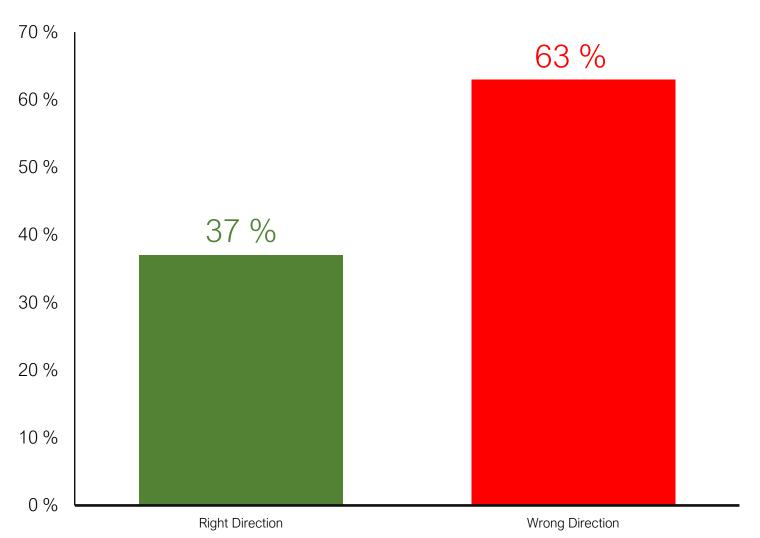
Demographic	Sample
Gender	
Female	52%
Male	48%
Age	
18-29	20%
30-44	24%
45-54	22%
55-64	14%
65+	20%
Employment	
Hourly Wage	29%
Salaried	15%
Self-Employed	13%
Unemployed	11%
Retired	20%

The Tyran Gray

Atmospherics

Direction of the Country —

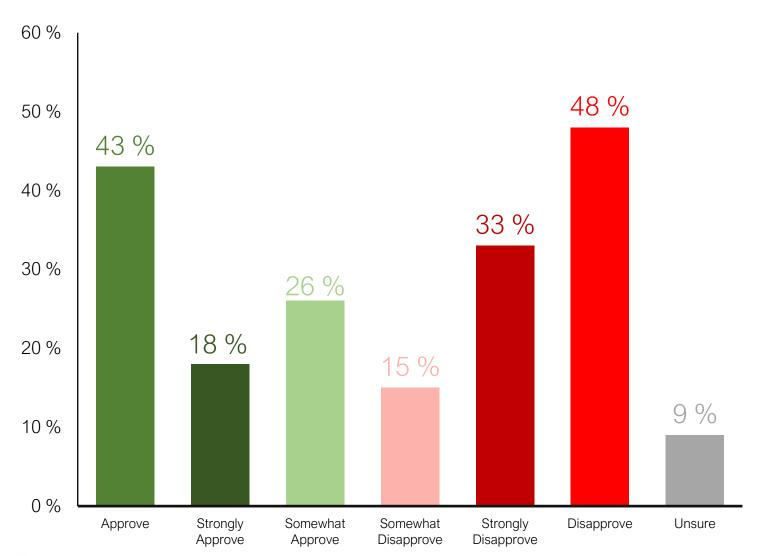
Do you feel things in the United States are headed in the right direction or headed in the wrong direction?



	Right	Wrong	Net
TOPLINE	37%	63%	-26%
Very Liberal	64%	36%	28%
Somewhat Liberal	61%	39%	23%
Somewhat Conservative	28%	72%	-43%
Very Conservative	21%	79%	-58%
Moderate	27%	73%	-46%
White	25%	75%	-50%
Hispanic	57%	43%	15%
African American	55%	45%	11%
Male	40%	60%	-20%
Female	33%	67%	-33%
18-29	51%	49%	2%
30-44	34%	66%	-32%
45-54	39%	61%	-22%
55-64	32%	68%	-35%
65+	25%	75%	-49%
Democrat	62%	38%	24%
Republican	21%	79%	-57%
Independent	23%	77%	-54%
Pacific	43%	57%	-13%
Mountain	38%	62%	-24%
Midwest	30%	70% -419	
Northeast	39%	61% -229	
South	35%	65%	-30%
Urban	49%	51%	-2%
Suburban	35%	65%	-30%
Rural	28%	72%	-45%
Personally Impacted	33%	67%	-33%
Not Personally Impacted	53%	47%	6%
Hourly Wage	36%	64%	-28%
Salaried	45%	55%	-10%
Self-Employed	43%	57%	-14%
Unemployed	42%	58%	-16%
Retired	25%	75%	-50%

Job Approval: Joe Biden —

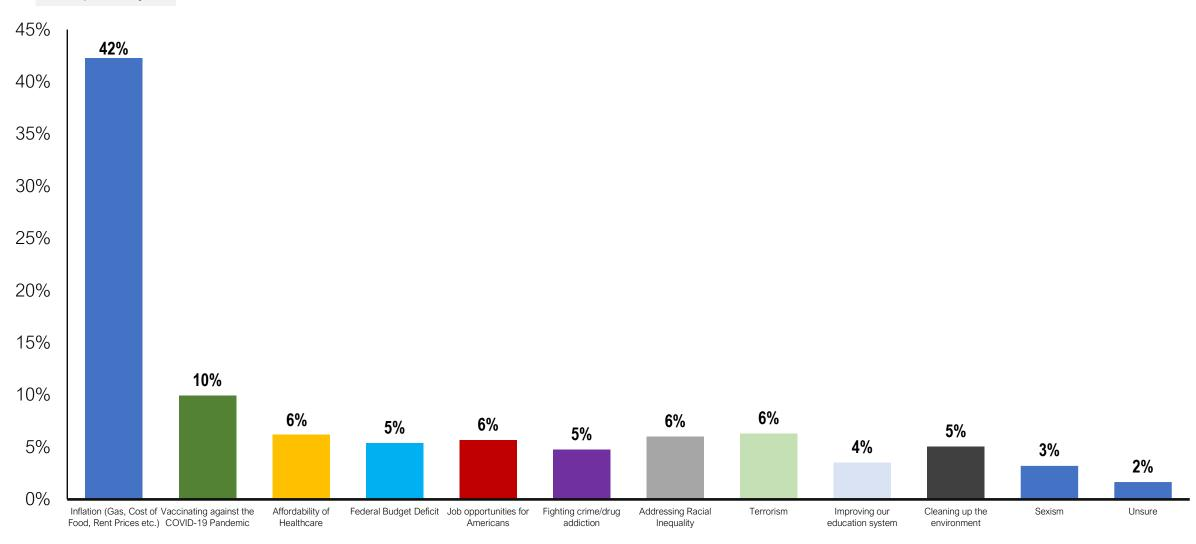
Do you approve or disapprove of the job Joe Biden is doing as President?



	Approve Disapprove		Net
TOPLINE	43%	48%	-5%
Very Liberal	75%	19%	56%
Somewhat Liberal	72%	21%	51%
Somewhat Conservative	30%	63%	-33%
Very Conservative	24%	74%	-50%
Moderate	38%	49%	-11%
White	33%	61%	-28%
Hispanic	66%	27%	39%
African American	64%	19%	45%
Male	44%	50%	-6%
Female	43%	46%	-3%
18-29	56%	31%	25%
30-44	42%	51%	-9%
45-54	39%	48%	-9%
55-64	44%	49%	-5%
65+	37%	60%	-23%
Democrat	78%	12%	66%
Republican	20%	75%	-55%
Independent	28%	59%	-31%
Pacific	48%	37%	11%
Mountain	45%	51%	-6%
Midwest	42%	49% -7%	
Northeast	46%	48%	-2%
South	40%	52%	-12%
Urban	57%	31%	26%
Suburban	44%	48%	-4%
Rural	30%	64%	-34%
Personally Impacted	40%	53%	-13%
Not Personally Impacted	67%	18%	49%
Hourly Wage	41%	50%	-9%
Salaried	60%	35%	25%
Self-Employed	46%	45%	1%
Unemployed	37%	47%	-10%
Retired	36%	61%	-25%

What is the biggest Issue Facing the Country? N=1,043 —

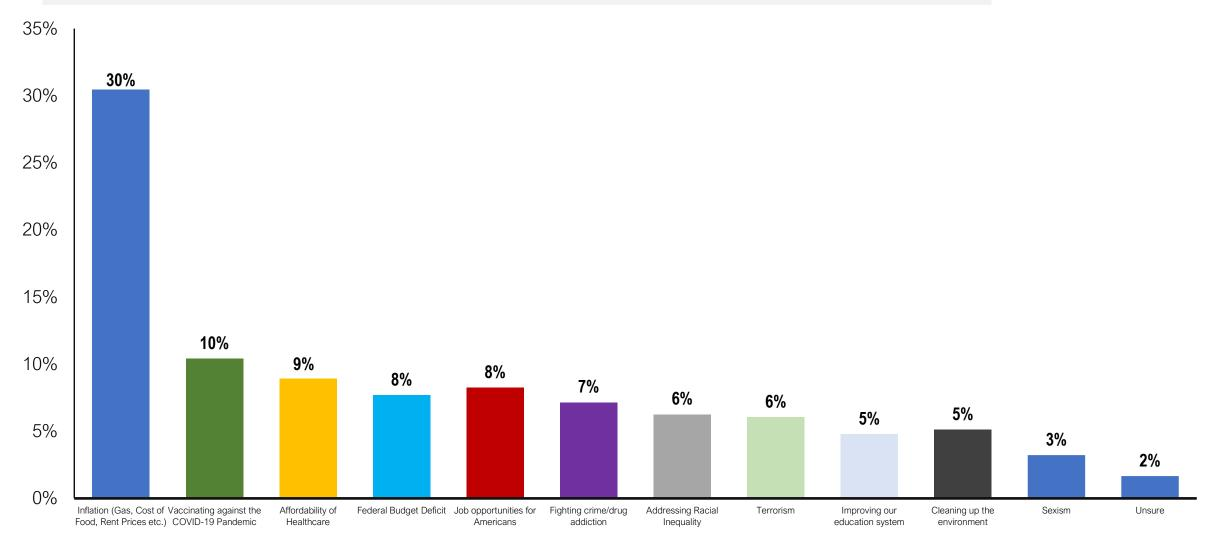




The Tyson Group

Top 3 Issues Facing the Country? N=1,043 —

Of the following issues, which is the most important issue facing Florida today? (Select your top 3 choices, ranked by importance) AGGREGATED



The Tyson Grov

Biggest Issue Facing the Country? N=1,043

Of the following issues, which is the most important issue facing Florida today? (Select your top 3 choices, ranked by importance)

Re	pu	bli	ca	ns
	Г —			

- 1. Inflation
- 2. Immigration
- 3. Federal Budget Deficit

Democrats

- 1. Inflation
- 2. Vaccinating against COVID
- 3. Affordability of Healthcare

Independents

- 1. Inflation
- 2. Job Opportunities
- 3. Immigration

Males

- 1. Inflation
- 2. Vaccinating against COVID
- 3. Immigration

Females

- 1. Inflation
- 2. Affordability of Healthcare
- 3. Immigration

18-29

- 1. Inflation
- 2. Job Opportunities
- 3. Vaccinating against COVID

30-44

- 1. Inflation
- 2. Job Opportunities
- 3. Vaccinating against COVID

45-54

- 1. Inflation
- 2. Affordability of Healthcare
- 3. Vaccinating against COVID

55-64

- 1. Inflation
- 2. Immigration
- 3. Affordability of Healthcare

65+

- 1. Inflation
- 2. Immigration
- 3. Federal Budget Deficit

Hourly Wage

- 1. Inflation
- 2. Job Opportunities
- 3. Fighting Crime

Salaried

- 1. Inflation
- 2. Affordability of Healthcare
- 3. Job Opportunities

Retired

- Inflation
- 2. Immigration
- 3. Federal Budget Deficit

White

- 1. Inflation
- 2. Immigration
- 3. Federal Budget Deficit

AA

- 1. Inflation
- 2. Racism
- 3. Vaccinating against COVID

Hispanic

- 1. Inflation
- 2. Vaccinating against COVID
- 3. Job Opportunities

The Tyson Group

Biggest Issue Facing the Country? N=1,043

Of the following issues, which is the most important issue facing Florida today? (Select your top 3 choices, ranked by importance)

Mountain Inflation Affordability of Healthcare Midwest Federal Budget Deficit Inflation Affordability of Healthcare Federal Budget Deficit **Pacific** Inflation Vaccinating against COVID **Immigration** South Inflation **Immigration** Vaccinating against COVID

Northeast

- Inflation
- Affordability of Healthcare
- Job Opportunities

Urban

- Inflation
- Vaccinating against COVID
- Job Opportunities

Rural

- Inflation
- **Immigration**
- Job Opportunities

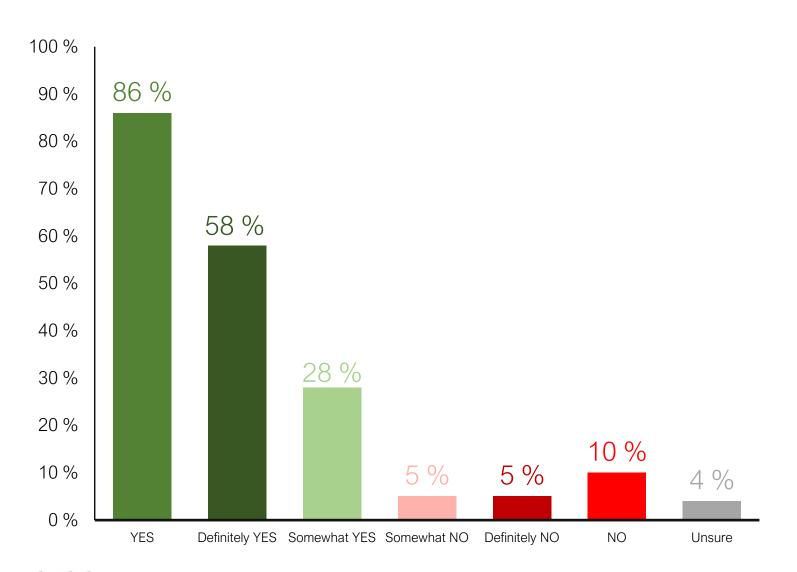
Suburban

- Inflation
- Affordability of Healthcare
- **Immigration**

Issue Sequence

Are you personally impacted? —

Are you being personally impacted by the latest rise in gasoline prices?

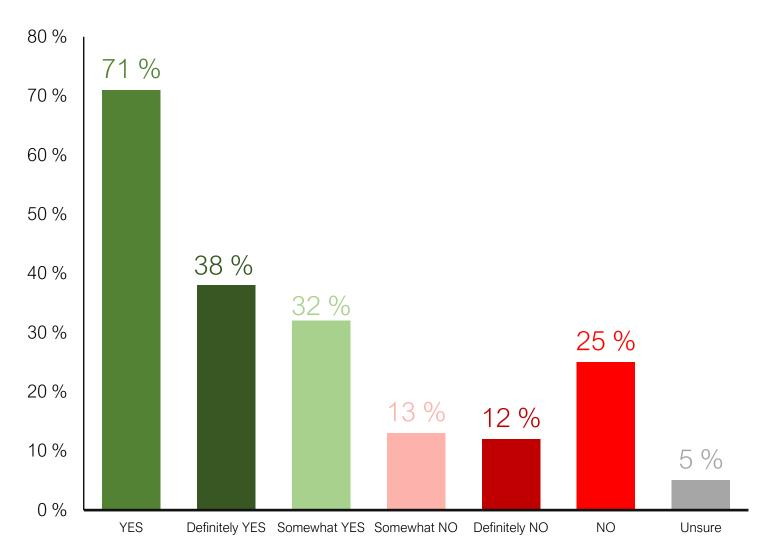


	Yes	No	Net
TOPLINE	86%	10%	76%
Very Liberal	80%	17%	63%
Somewhat Liberal	80%	17%	63%
Somewhat Conservative	88%	6%	82%
Very Conservative	90%	5%	85%
Moderate	89%	7%	82%
White	90%	8%	82%
Hispanic	79%	11%	68%
African American	77%	19%	58%
Male	84%	12%	72%
Female	87%	8%	79%
18-29	79%	12%	67%
30-44	83%	9%	74%
45-54	89%	10%	79%
55-64	89%	10%	79%
65+	89%	9%	80%
Democrat	78%	16%	62%
Republican	93%	5%	88%
Independent	87%	9%	78%
Pacific	72%	19%	53%
Mountain	86%	9%	77%
Midwest	88%	8%	80%
Northeast	81%	14%	67%
South	93%	4%	89%
Urban	74%	17%	57%
Suburban	88%	9%	79%
Rural	93%	4%	89%
Hourly Wage	92%	6%	86%
Salaried	90%	9%	81%
Self-Employed	78%	15%	63%
Unemployed	78%	12%	66%
Retired	88%	8%	80%

The Tyson Goo

Have you had to change your personal habits? —

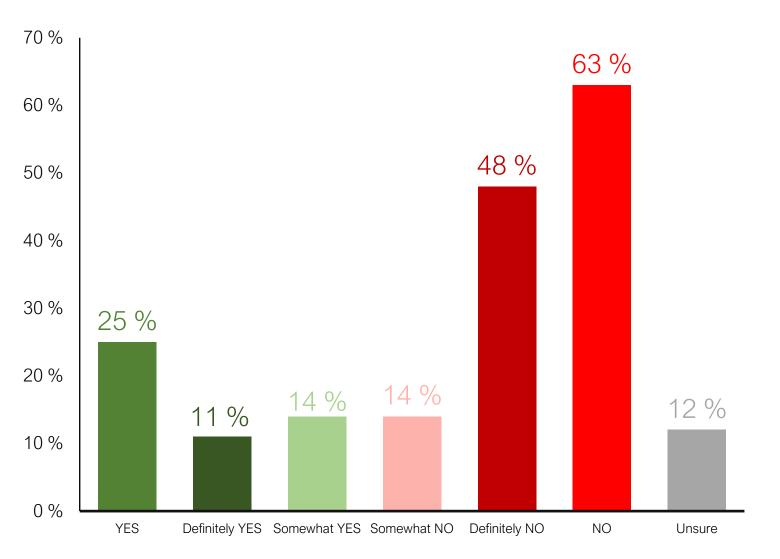
Have you had to change your personal habits or spending due to the increase in gasoline prices?



	Yes	No	Net
TOPLINE	71%	25%	46%
Very Liberal	63%	32%	31%
Somewhat Liberal	65%	32%	33%
Somewhat Conservative	77%	20%	57%
Very Conservative	76%	19%	57%
Moderate	70%	25%	45%
White	70%	25%	45%
Hispanic	77%	20%	57%
African American	62%	31%	31%
Male	66%	29%	37%
Female	75%	20%	55%
18-29	73%	19%	54%
30-44	71%	23%	48%
45-54	78%	20%	58%
55-64	67%	30%	37%
65+	63%	32%	31%
Democrat	61%	33%	28%
Republican	80%	17%	63%
Independent	71%	23%	48%
Pacific	71%	23%	48%
Mountain	54%	40%	14%
Midwest	67%	26% 41%	
Northeast	70%	25%	45%
South	78%	19% 59	
Urban	64%	30%	34%
Suburban	70%	25%	45%
Rural	80%	18%	62%
Personally Impacted	80%	17%	63%
Not Impacted	14%	80%	-66%
Hourly Wage	78%	19%	59%
Salaried	71%	28%	43%
Self-Employed	75%	18%	57%
Unemployed	70%	25%	45%
Retired	63%	31%	32%

Is the White House doing enough? —

Do you believe the White House is doing enough to help lower gasoline prices for consumers?

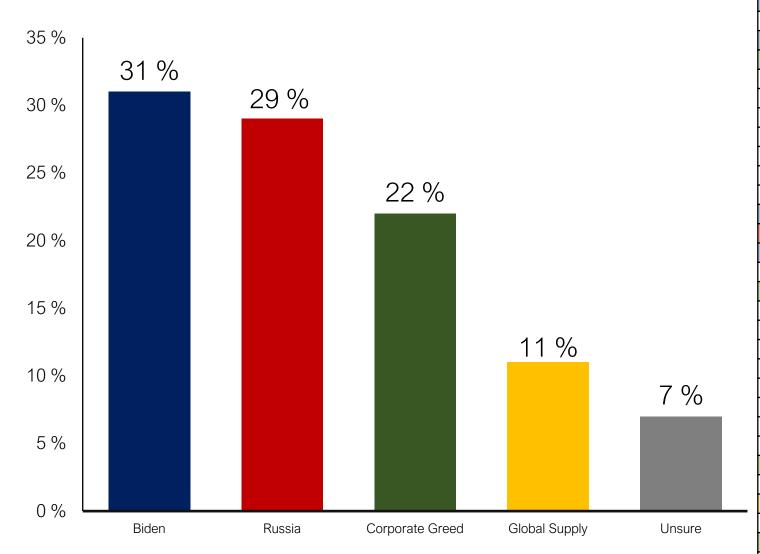


	Yes	No	Net
TOPLINE	25%	63%	-38%
Very Liberal	37%	45%	-8%
Somewhat Liberal	39%	40%	-1%
Somewhat Conservative	18%	75%	-57%
Very Conservative	20%	77%	-57%
Moderate	22%	66%	-44%
White	17%	73%	-56%
Hispanic	45%	48%	-3%
African American	38%	45%	-7%
Male	25%	64%	-39%
Female	25%	62%	-37%
18-29	36%	50%	-14%
30-44	21%	68%	-47%
45-54	27%	61%	-34%
55-64	17%	68%	-51%
65+	23%	67%	-44%
Democrat	41%	42%	-1%
Republican	15%	79%	-64%
Independent	18%	68%	-50%
Pacific	22%	65%	-43%
Mountain	37%	59%	-22%
Midwest	18%	64%	-46%
Northeast	27%	59%	-32%
South	25%	66%	-41%
Urban	34%	52%	-18%
Suburban	25%	63%	-38%
Rural	16%	73%	-57%
Personally Impacted	24%	66%	-42%
Not Impacted	31%	45%	-14%
Hourly Wage	21%	66%	-45%
Salaried	38%	53%	-15%
Self-Employed	34%	59%	-25%
Unemployed	24%	56%	-32%
Retired	20%	69%	-49%

The Tyson Gro

Which is mostly to blame? —

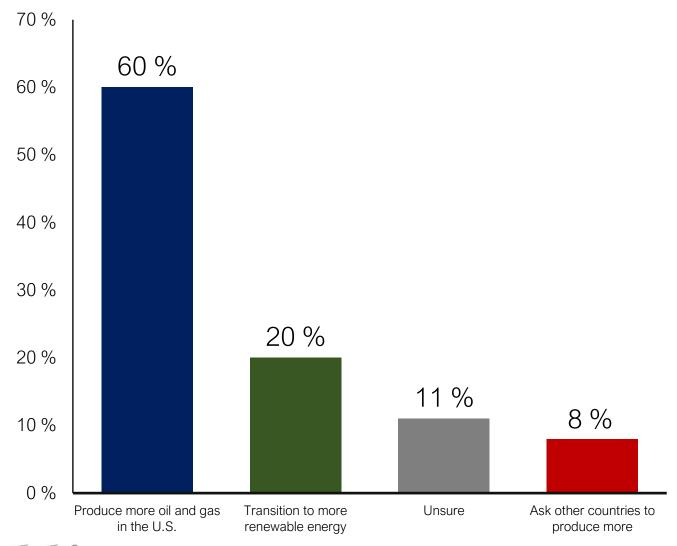
Which of the following issues do you believe is mostly to blame for current gasoline prices?



	Biden	Russia	Greed	Supply
TOPLINE	31%	29%	22%	11%
Very Liberal	10%	41%	26%	19%
Somewhat Liberal	12%	34%	37%	11%
Somewhat Conservative	47%	22%	15%	11%
Very Conservative	56%	23%	11%	5%
Moderate	28%	28%	25%	12%
White	40%	25%	18%	11%
Hispanic	17%	33%	29%	14%
African American	19%	34%	28%	11%
Male	35%	28%	21%	11%
Female	28%	29%	22%	12%
18-29	23%	30%	22%	14%
30-44	26%	29%	22%	17%
45-54	30%	27%	26%	9%
55-64	35%	31%	21%	8%
65+	46%	27%	17%	6%
Democrat	11%	36%	29%	15%
Republican	53%	19%	14%	11%
Independent	30%	32%	23%	6%
Pacific	27%	24%	29%	10%
Mountain	31%	28%	20%	14%
Midwest	27%	24%	26%	13%
Northeast	33%	32%	19%	12%
South	37%	30%	19%	10%
Urban	21%	29%	24%	16%
Suburban	33%	28%	24%	10%
Rural	39%	29%	16%	9%
Personally Impacted	35%	29%	21%	10%
Not Impacted	9%	32%	27%	18%
Hourly Wage	30%	28%	23%	12%
Salaried	25%	29%	25%	20%
Self-Employed	32%	34%	20%	8%
Unemployed	22%	29%	28%	11%
Retired	46%	24%	17%	9%

What can the US do? —

In your opinion, what can the United States do to help lower the cost of gasoline prices immediately?



	Produce more in US	Transition to Renewable	Ask other countries	Unsure
TOPLINE	60%	20%	8%	11%
Very Liberal	46%	32%	13%	9%
Somewhat Liberal	42%	32%	14%	11%
Somewhat Conservative	73%	14%	5%	8%
Very Conservative	74%	10%	10%	6%
Moderate	64%	19%	5%	11%
White	69%	15%	8%	8%
Hispanic	46%	29%	10%	15%
African American	46%	29%	12%	14%
Male	62%	17%	9%	11%
Female	58%	23%	7%	11%
18-29	39%	33%	14%	14%
30-44	55%	21%	8%	16%
45-54	62%	19%	8%	11%
55-64	71%	16%	5%	8%
65+	78%	11%	5%	6%
Democrat	40%	34%	13%	13%
Republican	77%	8%	7%	7%
Independent	63%	18%	4%	14%
Pacific	43%	27%	13%	16%
Mountain	61%	21%	6%	12%
Midwest	64%	19%	6%	11%
Northeast	61%	18%	10%	11%
South	65%	19%	6%	9%
Urban	46%	28%	12%	14%
Suburban	65%	20%	7%	8%
Rural	69%	11%	7%	13%
Personally Impacted	65%	18%	8%	9%
Not Impacted	37%	40%	5%	18%
Hourly Wage	56%	24%	9%	12%
Salaried	58%	24%	9%	8%
Self-Employed	59%	24%	7%	11%
Unemployed	55%	20%	9%	16%
Retired	75%	10%	5%	10%

The Tyson Grow